



Features

- 0.000004" (0.10µm) repeatability
- Housing diameter options: Smooth 0.315"
 [8mm] & 3/8" [9.5mm], or threaded 3/8"-40
 UNS-2A
- Four electrical connector options (cable end)
- Optional contact tips (4-48 UNF-2A threads only)
- Adapter provided for radial cable exit (Selected models)
- Compatible with all our signal conditioners
- Calibration report supplied with each unit

Applications

- Online inspection of automotive parts
- Process feedback for numerically-controlled machine tools
- Dimensional inspection of precision parts
- Point-of-manufacture status of production process standards
- Automated data collection for factory SPC
- Robotics

CLICK HERE > CONNECT WITH A SPECIALIST

LBB ULTRA-PRECISION GAGE HEADS

SPECIFICATIONS

- Spring and pneumatic extend versions
- Linear ball bearing front end
- Extremely long life cycle
- 0.000004 inch [0.1µm] repeatability
- ±0.02 to ±0.1 inch [±0.5 to ±2.5mm] ranges
- Replaceable tungsten carbide contact tip
- Double shielded LVDT
- Flexible cable, resistant to chemicals
- Fluoroelastomer boot (Model dependent)
- Selection of optional electrical connectors

The Linear Ball Bearing (LBB) Ultra-Precision gage heads are dimensional gaging probes engineered for highly precise and repeatable measurements in quality control and metrology applications. The linear ball bearing system within the gaging probe reduces radial play to a minute level and minimizes friction for ultra-precise measurement.

The bearing assembly utilizes two circumferential rows of miniature balls. The balls ride on a non-rotating plunger. The plunger is hardened to Rockwell 65, hard-chrome plated and precision ground for optimal repeatability and resistance to brinelling. The contact end of the plunger has a removable tungsten carbide ball tip. Plunger and bearings are enclosed in a cylindrical housing, hand-honed and fit to the ball bearing assembly. Precision fitting provides for exceptional repeatability. With the bearings and housing matched in hardness, the plungers can better tolerate side loads for a longer life cycle.

A Linear Variable Differential Transformer (LVDT) is contained in the opposite end of the tubular housing. With no physical contact between its core and coils, the LVDT produces a highly repeatable output voltage proportional to displacement.

LBB gage heads feature a unique two-piece construction and are reparable should either probe structure or cables become damaged. A bend relief spring (on selected models) protects the cable at its exit. Positive mechanical stops prevent damage to the LVDT from impacts at the end of the contact tip in cases of over-stroke.

Spring-extend LBB gage heads feature user adjustable pre-travel/over-travel settings. Air-extend, spring-retract units require dry, oil-free air at 5 to 15PSI [0.34 to 1bar]; by varying air pressure, users can control the gaging force to ensure that the probes do not damage finely finished surfaces or distort delicate parts.

PERFORMANCE SPECIFICATIONS

ELECTRICAL SPECIFICATIONS					
	LBBXXXXX-020 LBBXXXXX-040		LBBXXXXX-100	LBBXXXXX-100A	
Stroke range	±0.020 [±0.51]	±0.040 [±1.02]	±0.100 [±2.54]	±0.100 [±2.54]	
Sensitivity, V/V/inch [mV/V/mm]	6.5 [256]	5.25 [207]	5.25 [207]	2.10±0.10 [82.7±4]	
Output at stroke ends, mV/V (*)	141	210	525	210	
Phase shift	6.5°	3°	3°	14°	
Input impedance (Primary)	405Ω	960Ω	775Ω	360Ω	
Output impedance (Secondary)	1320Ω	2150Ω	2150Ω	250Ω	
Null voltage (maximum)	5mV	10mV	15mV	10mV	
Test excitation frequency	5kHz	5kHz	5kHz	2.5kHz	
Input (excitation)	3VRMS sine wave @ 2.5 to 10kHz				
Repeatability	0.000004 inch [0.1µm]				
Non linearity	±0.2% of FR, maximum				
Temp. Coefficient of Sensitivity	±0.005% per ^o F [±0.009% per ^o C]				

ENVIRONMENTAL SPECIFICATIONS & MATERIALS					
Operating temperature	+40°F to +140°F [+5°C to +60°C]				
Housing material	High carbon, heat-treated tool steel				
Electrical connection	Shielded cable with polyurethane jacket, 6.5 feet [2m] long, six conductors, 32 AWG stranded Copper, PTFE insulated. Shield is connected to case.				
Cable exit	Axial standard; adaptor provided with most units to allow for radial exit				
IEC 60529 rating	IP60				

All values are nominal unless otherwise noted

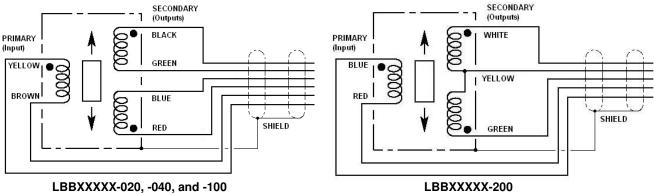
Electrical specifications are for the total Electrical specifications are for the test frequency indicated in the table

Dimensions are in inch [mm] unless otherwise noted

FR: Full Range is 2X for ±X stroke

(*) Unit for output at stroke ends is millivolt per volt of excitation (input voltage)

WIRING SCHEMATIC



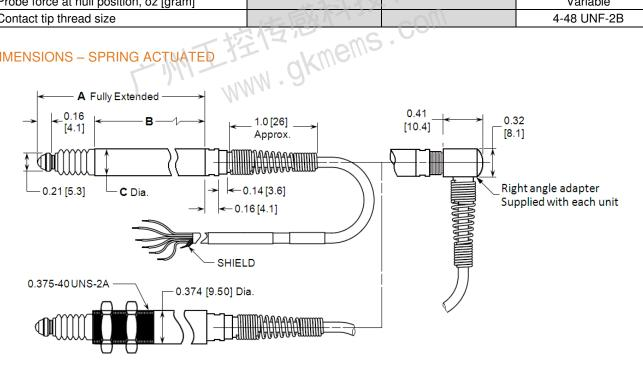
Connect Blue to Green for differential output

MECHANICAL SPECIFICATIONS

SPRING ACTUATED (SPRING EXTEND)					
	LBBXXXXX-020	LBBXXXXX-040	LBBXXXXX-100		
Dimension A (Fully Extended)	1.69 [42.9]	2.62 [66.5]	2.62 [66.5]		
Dimension B (main housing length)	1.37 [34.7]	1.96 [49.8]	1.96 [49.8]		
Dimension C (housing diameter)	0.315 [8.00], 0.374 [9.50], or threaded (see drawing)				
Pre-travel	0.002 to 0.005 [0.05 to 0.13]	0.002 to 0.005 [0.05 to 0.13]	0.002 to 0.005 [0.05 to 0.13] 2.5 [70]		
Over-travel (minimum)	0.005 [0.13]	0.005 [0.13]	0.005 [0.13]		
Probe force at null position, oz [gram]	2.5 [70]	2.5 [70]	2.5 [70]		
Contact tip thread size	2.5mm	4-48 UNF-2A	4-48 UNF-2A		

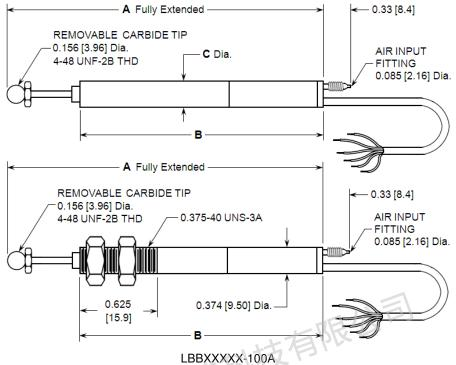
AIR ACTUATED (AIR EXTEND, SPRING RETRACT)					
	LBBXXXXX-020A	LBBXXXXX-040A	LBBXXXXX-100A		
Dimension A (Fully Extended)			4.25 [108.0]		
Dimension B (main housing length)			3.56 [90.4]		
Dimension C (housing diameter)			0.374 [9.50] or THD		
Pre-travel		四小司	0.003 to 0.005 [0.08 to 0.13]		
Over-travel (minimum)	14	酒收	0.11 [2.8]		
Probe force at null position, oz [gram]	25178	. 73	Variable		
Contact tip thread size	北區以下了了	COM	4-48 UNF-2B		

DIMENSIONS - SPRING ACTUATED



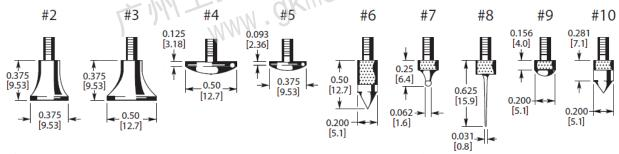
LBBXXXXX-020, -040, & -100 Dimensions are in inches [mm]

DIMENSIONS - AIR ACTUATED



Dimensions are in inches [mm]

CONTACT TIP DIMENSIONS (see note below)



NOTE: Threads are 4-48 UNF-2A, and fit LBBXXXXX-040 and LBBXXXXX-100 models only!

Dimensions are in inches [mm]

ORDERING INFORMATION

	STANDARD GAGE HEADS (All standard gage heads are supplied with tip removal tools)						
Т	Stroke		Housing diameter (C)				
у	range (inch)	0.315" [8mm]		3/8" [9.5mm]		3/8"-40 UNS-2A threaded	
р е		Model	Part No	Model	Part No	Model	Part No
Spring	±0.020	LBB315PA-020	02350706-000	LBB375PA-020	02350712-000	LBB375TA-020	02350714-000
	±0.040	LBB315PA-040	02350708-000	LBB375PA-040	02350716-000	LBB375TA-040	02350718-000
	±0.100	LBB315PA-100	02350700-000	LBB375PA-100	02350703-000	LBB375TA-100	02350704-000
Air	±0.040	LBB315PA-040A	N/A	LBB375PA-040A	N/A	LBB375TA-040A	N/A
	±0.100	LBB315PA-100A	N/A	LBB375PA-100A	02350679-000	LBB375TA-100A	02350695-000
OPTIONS							
Installed electrical connectors (change suffix of above part numbers to specify an option) Part Number							Part Number
Bendix type PTO6A-10-6P (SR)					XXXXXXXX-001		
DB-9P (to connect to our ATA-2001 signal conditioner)					XXXXXXXX-004		
Switchcraft type 125CL5-M compatible with SYS-96 Dimensional Data Acquisition System					XXXXXXXX -005		
Switchcraft-type 05BL5-M to connect to our MP-2000 readout/controller						XXXXXXXX -007	
ACCESSORIES (For LBBXXXXXX-040 and LBBXXXXXX-100 models only!)							
E	escription	on Part Num	ber Des	cription Par	Number	Description	Part Number
С	ontact Tip	67010005-	000 Cont	tact Tip 5 670	10007-000	Contact Tip 8	67010010-000
С	ontact Tip	67010006-	000 Conf	tact Tip 6 670	0008-000	Contact Tip 9	67010001-000
С	ontact Tip	67010002-	000 Cont	tact Tip 7 670	10009-000	Contact Tip 10	67010011-000
Contact Tip 3 67010006-000 Contact Tip 6 67010008-000 Contact Tip 9 67010001-000 Contact Tip 4 67010002-000 Contact Tip 7 67010009-000 Contact Tip 9 67010001-000							

广州工控传感科技有限公司

电话: 400-822-6658 邮箱: gzgk@foxmail.com 网址: www.gkmems.com

地址:广州市天河区珠江西路15号16层